



### Features

- Measures AC frequencies
- Pointer type available as 240° long scale version
- Direct or VT connected

### **Benefits**

- Easy to operate
- High visibility
- Terminal cover included

### **Applications**

- AC switchgears, panels and distribution boards
- Control board
- Generator sets

### Construction

• Pointer type contains internal transducer, powered from input voltage and moving coil meter

### Standards

- CE marked
- BV approved

## **Frequency Meters with Pointer**

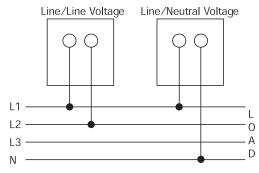
### **General Specification**

- Accuracy class 0.5 1.2 x Un continuously
- Overload 1.5 x Un for 2 hours (pointer type only) 2 x Un for 5 seconds - 1 VA at nominal voltage 57-110 V and 230 V
- Burden pointer type 1.7 VA at nominal voltage 400V
  2VA at nominal voltage 500V

### **Product Codes**

Bezel size (mm)	96	96	96	96	
Scale length (mm)	95	135	-	-	
Frequency meter 240°	-	M244-41L	-	-	
Standard input ranges		·			
Pointer type	57-110 V, 400V <u>+/- 20%, 500V</u> +/-20%				
Scaling					
Scaling 240° pointer types		45-50-55Hz, 55-60-55Hz, 45-55-65Hz			

### **Connection Diagrams**



### Order data/examples

#### Pointer type 240°

- 1) Select type: M244-41L,
- 2) Specify input voltage: 57-110V,
- 3) Specify frequency: 45/65Hz,
- 4) Specify scaling: 45-55-65Hz

# Controlin

## **DIN PANEL METERS - LONG SCALE**



### Benefits

- Local indication
- Ease of installation
- Minimal training
- Low maintenance
- Customised options and features

### Applications

- Switchgear
- Distribution systems
- Generator sets
- Control panels
- Energy management
- Building management
- Utility power monitoring
- Process control
- Motor control

A range of 48mm, 72mm and 96mm DIN style panel meters measuring all electrical parameters and featuring moving coil movements. All meters incorporate slide-in dials and terminal covers as standard. A range of customised options is available.

### **Movements**

### Moving Coil Meter

Centre cored, self shielding moving coil movement, made of light quality material which is not sensitive to external electromagnetic fields and is resistant to mechanical impacts and vibrations. All voltmeters are 1000 ohms per volt.

### **Frequency Meter**

Meter uses a 100 microamps 4000 ohm movement driven by an EMC hard frequency conversion circuit.

### Dials, Scales and Pointers

Standard dials are white matt with black printed scales and bar knife-edge pointers. Black dials with white or yellow scales and pointers are also available. Interchangeable slide-in dials are used on the M242, M243 and M244 240° moving coil and frequency meter models.

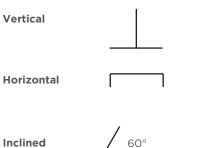
Standard options include red supplementary pointers, and non-reflecting glass.

### **General Specifications**

General Specification	15				
Performance:	BS EN60051				
Measuring ranges:	DIN43701				
Accuracy overload:	BS EN60051				
Dimensions:	DIN43700				
Scale marking generally to:	DIN43802				
Magnetic influence:	BS EN60051				
Safety:	BS EN61010-1				
Terminals:	Clamp strap M4 for up to 15A. Clamp strap M6 for 15 to 40A.				
Humidity range:	Up to 75% RH (non condensing)				
Test voltage @50Hz:	2kV RMS for 1 minute				
Overload AC current:	x 1.2 continuous, or x 10 for 5 seconds max				
AC voltage and frequency:	x 1.2 continuous, or x 2 for 5 seconds max				
Standard calibration:	23°C. Calibration at other temperatures available on request				
Operating temperature:	-10°C to +55°C				
Damping time:	Less than 3 seconds				
Enclosure code:	IP52 as standard IP54 on request				
Case and base:	Grade UL94V0				
Case:	Dimensions and panel cut out conform to IEC473, DIN43700. Case made from glass filled polycarbonate self-extinguishing and non drip in accordance with UL94V-O				
Bezel:	Slim-line DIN43802, black as standard				
Bezel window:	Standard sheet glass, with zero adjusters where appropriate. Non reflecting glass and polycarbonate windows are available				
Installation:	Installations in switchboard panel or mosaic arrangement on equipment or machine with a panel thickness of up to 40mm in a horizontal or vertical plane				
Fixing on panel:	2 captive fasteners (optional 4 on request)				
Mounting position:	Normal vertical mounting or as indicated on the scale in accordance with DIN16257. A deviation of 315° is permissible				
Insulation group:	Insulation resistance more than $5M\Omega@500V$				
Environmental:	Measurement category III IEC 1010-1 Pollution degree 2 IEC 1010-1 Electrical rating 600V RMS (920V peak)				
Approvals:	EMC and LVD, BV Approval				

# Controlin

### DIN16257 symbol meaning for calibration position



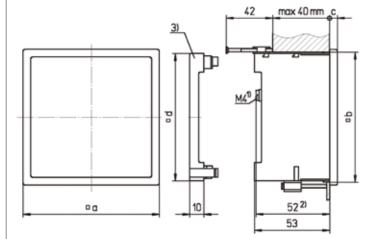
60°

Inclination of dial surface.

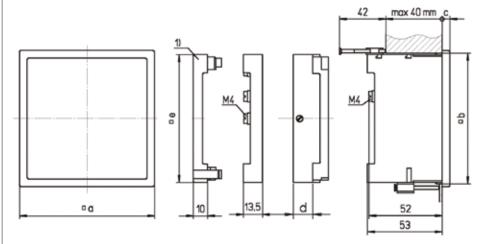
Required orientation must always be stated when ordering if other than vertical mounting is required.

### **Product Dimensions**

Description		M242-01*, M242-02*, M242-05*	M243-01*, M243-02*, M243-05*	M244-01*, M244-02*, M244-05*, M244-41R*, M244-41E*, M244-41L*, M244-41D*, M244-80*	M246-01*, M246-02*, M246-05*
Bezel (mm)	а	48	72	96	144
Panel cut out (mm)	b	45 (+0.6)	68 (+0.8)	92 (+0.8)	138 (+1.0)
Bezel height (mm)	С	5.0	5.5	5.5	8.0
Terminal cover (mm)	d	42.5	66.5	90	90



M242-01\*, M242-02\*, M242-05\*, M243-01\*, M243-02\*, M243-05\*, M244-01\*, M244-02\*, M244-41R\*, M244-41E\*. M244-05\*, M246-01\*, M246-02\*, M246\*-05\*



M244-41L\*, M244-41D\*, M244-41S\*, M244-80\* (d = 27.3 mm)